CONNECTIONS



APPLICATION





PUMPING DISTANCE





PLUS Macerator



INSTALLATION BEHIND THE WALL



Example of installation. Follow local plumbing codes for actual install

Example of installation. Follow local plumbing codes for actual install

The Saniplus is a 1/2 HP pump system used to install a complete bathroom up to 15 feet below the sewer line, or even up to 150 feet away from a soil stack. It incorporates a macerating system which can handle human waste and toilet paper in residential applications. The blade is made out of a hardened stainless-steel material which eliminates the need for any service or replacement.

- Discharges the waste through a 3/4" or 1" rigid pipe. A non-return valve is included on the discharge elbow assembly provided with the system. This elbow can be rotated 360 degrees depending on the discharge installation.
- Has been designed with a 1-1/2" vent connection on the top of the lid. All plumbing codes require connection to a vent system. Please note that the vent system should be a two-way air vent as air needs to freely flow both ways. Note: The use of mechanical vents, air admittance valves or similar devices is not permitted.
- Must be connected to Saniflo's 1.28 GPF / 4.8 LPF rear discharge toilet. These toilets come in round and elongated (ADA compliant) models. More technical information on page 6.
- Will also discharge gray water from any sink, bath/shower or urinal. The wastewater will drain into the system via two 2" inlets with built-in check valves on either side of the housing. Note that when adding a bathtub/shower, the base should be raised up by a minimum of 6" off the floor.



Toilet Tank

(Part N° 005)

Insulated 1.28 GPF / 4.8 LPF toilet tank equipped with all internal valves. For more information, please turn to page 6.

Round/Elongated Bowl

(Part N° 083 or 087)

Rear discharge toilet with 16-3/4'' seating height (Elongated bowl is ADA compliant). For more information, please turn to page 6.

Extension Pipe

(Part N° 030)

18" long PVC pipe with internal gasket used to hide the pump behind the wall. For more information, please turn to page 51.

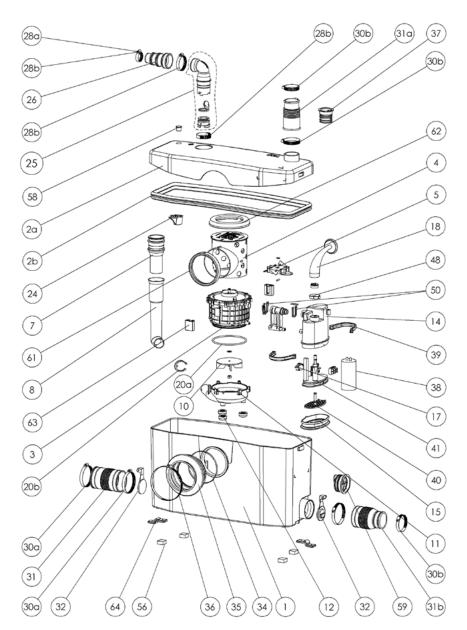
Saniplus

(Part N° 002)

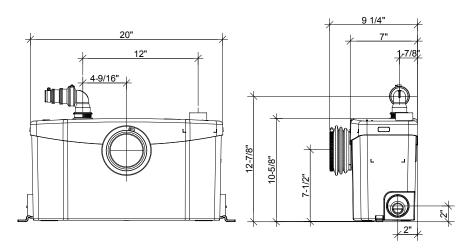
1/2 HP macerating pump for residential applications. Ideal for creating a complete bathroom in a basement, attic, garage, pool house, etc.

SANIPLUS • Part N° 002

PLEASE CALL US TOLL-FREE AT 800-571-8191 (US) / 800-363-5874 (CDN) TO PURCHASE PARTS REFERENCED BELOW



DIMENSIONAL DRAWINGS

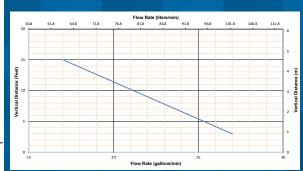


Choose any shower, bathtub or sink and enjoy your dream bathroom.

TECHNICAL SPECIFICATIONS

Pump type: Macerator **Electrical:** 120 V - 60 Hz / 4.5 Amps (Max) Motor: 0.5 HP oil-filled thermally protected motor **Capacitor rating:** 45 microfarad **Operating Temperature:** 104°F (110°F Max.) **Power cord length:** 47-1/2 inches **Noise level:** ≤ 53 dBA (Lp) (measured at 3 ft.) Discharge pipe diameter: 3/4" or 1" Discharge rate at 15 ft: 17 GPM Discharge rate at 3 ft: 27 GPM Shut-off head: 30 ft. Normal running time: 10-12s **Capacity:** 3 gallons / 11.4 liters Inlets: 2'' (sides), 1-1/2'' vent (top) Method of activation: Membrane/microswitch Shower/bathtub base height: 6" min Weight: 18 lbs / 8.2 kg **Certifying agencies:** CSA (IPC, NSPC), IAPMO (UPC) **Recommended accessories:** Descaler, Sanialarm **Connections:**

Rear outlet toilet, sink, shower/bathtub



9